# **CONSERVATION RETROFIT SRHP/RF**



### STANDARD FEATURES

Standard features 50mm PIR Insulation 0.78 W/m<sup>2</sup>K

**50mm THERMAL BREAK** 

### **OPTIONAL:**

50mm Non Combustible Mineral Wool Insulation 0.63 W/m<sup>2</sup>K

### SRHP/RF OVERVIEW

Thermally Broken low-profile roof hatch manufactured in aluminium. Powder coated to any standard RAL colour. Ideal for installation on landmark heritage buildings, the hatch is designed to provide a minimal sightline while still offering easy access.

Designed to be easily operated by one person, the gas spring assisted opening lid is supported by heavy-duty stainless steel hinges and fixings with a safety hold open stay.

### SRHP/RF ROOF HATCH

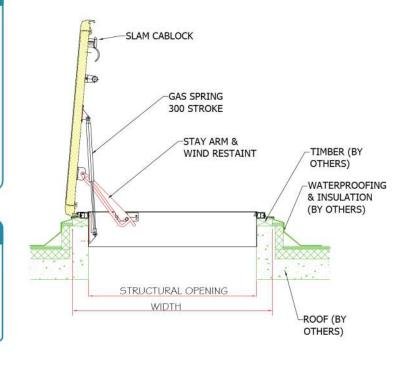
### Standard features

The replacement roof hatch is designed to provide a minimal sightline while still offering easy access. The built-on rain run-off skirt allows for installation to pre-weathered upstands, providing a weather tight finish.

- Full 50mm Thermally broken sections
- Insulation U-Value 0.43 W/m<sup>2</sup>K
- Secure rigid aluminium weather tight construction
- The hatch designed to support a live load of 200 kg/m2
- LO1 Locking stainless steel heavy duty Cablock non locking
- Heavy Duty Continuous Hinges
- · Double unbroken bubble and blade seals
- Gas spring assisted operation
- · Hold open and closing stay
- Pull down handle
- Custom made to any size

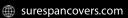
| STANDARD SIZES |                    |
|----------------|--------------------|
| MODEL          | STRUCTURAL OPENING |
| SRHP 60.60     | 600 x 600          |
| SRHP 75.75     | 750 x 750          |
| SRHP 90.75     | 900 x 750          |
| SRHP 90.90     | 900 x 900          |
| SRHP 100.100   | 1000 x 1000        |
| SRHP 75.150    | 750 x 1500         |
| SRHP 120.120   | 1200 x 1200        |
| SRHP 75.250    | 750 x 2500         |
| SRHP 75.330    | 750 x 3300         |

# INSULATION OPTIONS INSULATION U-VALUE 50mm Standard Insulation 0.43 W/m²K 50mm Premium Insulation 0.37 W/m²K 50mm Superior Insulation 0.20 W/m²K



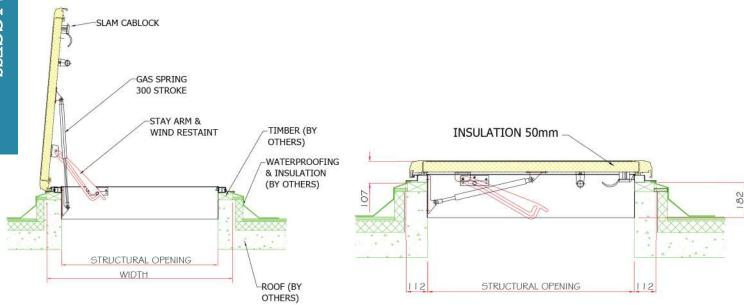


+44 (0)1922 711185





## CONSERVATION RETROFIT SRHP/RF



**MATERIAL** 

**COVER** 

**LOCKING** 

**UPSTAND** 

**OPERATION** 

**FINISH** 

Aluminim extrusions in 6063 -T6. Sheet aluminium where used will be 1050 H14.

The thermally broken lid incorporates a sandwich of 50mm CFC and HCFC free insulation. The hatch also incorporates a safety hold open stay.

The lid is filled with 50mm CFC and HCFC free polyisocyanurate insulation which offers a U-value 0.43 W/m<sup>2</sup>K. Offering GWP (Global Warming Potential) of 3, ODP (O-Zone Depletion Potential) of 0.

300mm in height and manufactured in aluminium. With a 50mm insulation thickness. Optional rain skirt available see detail below.

Complete with gas spring assisted opening to ensure minimum amount of effort to open the double skinned aluminium lid. The lid will have the provision to lock in the open position with a safety hold open stay to prevent against accidental closure.

External finished in mill finish aluminium Internal & External powder coating can be requested to any RAL Colour.

